

#### What we will cover

# **AI Image Generation tools**

#### Midjourney Dalle

- Within Chat GPT 4
- Within Co Pilot

#### Leonardo

**Meta AI** 

#### **AI Video Generation tools**

Canva - Text to video tool
Runway - text to video tool
Pika
Sora (coming soon)
Deep nostalgia - Turn an old photo into a video

#### What we will cover

### **AI tools to generate Avatars**

Synthesia.io D- ID — within Canva as an app

### **AI Voice generation tools**

11 labs - for AI voice overs Descript – for voice cloning

# What are Large Learning Models? (LLMs)



Large Language Models are like super-smart computers that try to understand and talk like humans.

**Super-Smart Computer Robots**: Think of them as a computer program that's really good at using words, reading stories, and even writing like a person does.

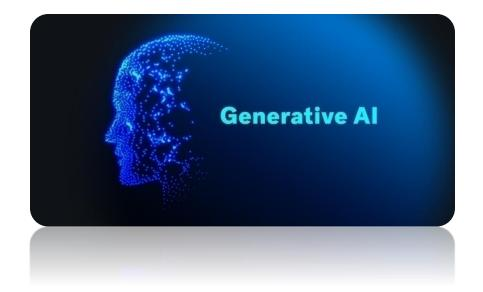
**Built Like a Brain**: Inside, they are built using something called neural networks. This is a fancy way of saying they're designed like a human brain, using connections called "artificial neurons."

**Learning from Everything**: They learn by consuming tons of stuff like books, websites, and even what people are saying online. The more they read, the smarter they get.

Image LLMs are fed billions of images. Video LLM are fed billions of videos

**Practice Makes Perfect**: Just like you might practice a sport to get better, these computer programs keep learning and practicing with more and more information. They keep getting better at understanding and using content the more they practice.

#### What is Generative AI?



Generative AI refers to a type of artificial intelligence that has the ability to **generate** new data that is similar to the data it was trained on.

It can create original content, such as images, text, audio, or even videos, without direct human input.

Generative AI uses advanced algorithms, typically based on deep learning models to understand patterns and relationships in the training data.

During the training process, the model learns to generate new data that resembles the examples it has seen. For example, if it was trained on a dataset of cat images, it could produce new images of cats that look similar to real cats.

One of the fascinating aspects of generative AI is its ability to create content that didn't exist before. It can be used in various creative applications, like generating artwork, music, or even writing stories.

# Many of the tools in this course are both an LLM and generative AI



Chat GPT, Dalle, Midjourney and other tools we will cover falls under the category of both a large learning model and generative AI, combining its extensive language, image or videos understanding with the ability to generate content

# Midjourney



Midjourney is the best image generation tool but it is also the most un user friendly.

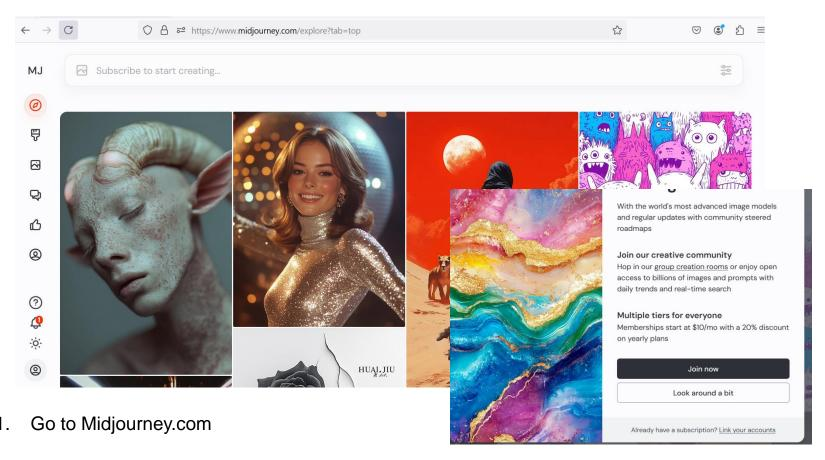
- 1.. It is not free to use. The cheapest plan is \$12 a month
- 2. It is complicated to use you need to have a discord account and create your images on a discord server.

# Midjourney



Faked images of Donal trump and the pope circulated widely on social media last year. These were created using Midjourney

# How to use Midjourney



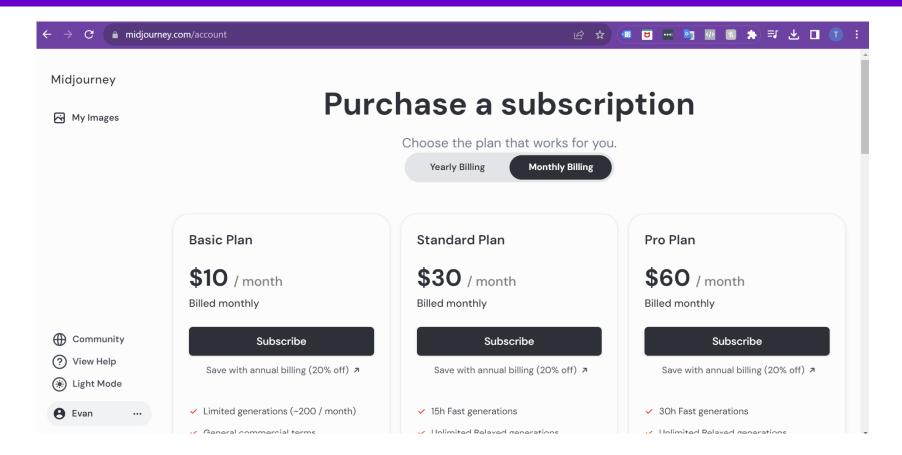
You cannot create images for free. You need to signup for a paid account



1. Go to Midjourney.com

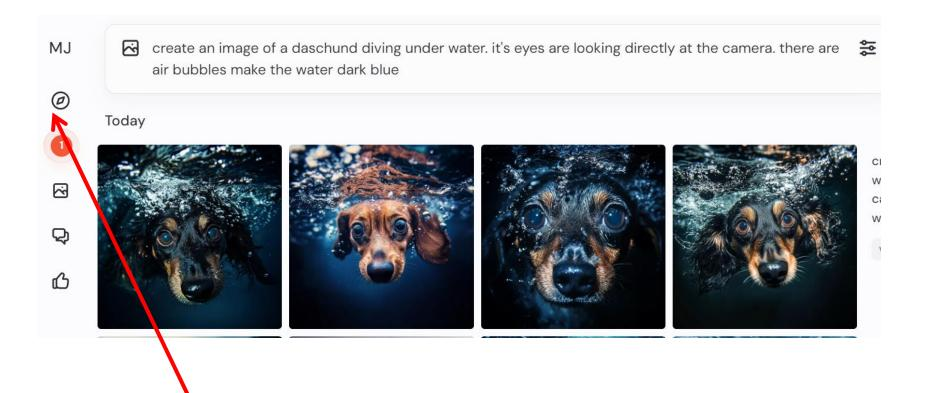
You cannot create images for free. You need to signup for a paid account

## How to use Midjourney



6. You now have to choose a payment plan in order to use Midjourney

# How to use Midjourney



On the left hand ment click create

Then type in your prompt ant it will generate 4 options for you

# What Midjourney produced for an easy request





### A Blue Ceramic Vase with Yellow Tulips

Create an image of a beautifully crafted blue ceramic vase, standing tall and elegant on a smooth, reflective surface. There are yellow tulips in the vase

# What Midjourney produced for a difficult detailed request





A Cheetah Running Through a Savannah

Envision a scene of a majestic cheetah in full sprint across the vast expanse of the African savannah

# What Midjourney produced for a difficult detailed request






#### A sad old woman

Create a photo realistic image of an old woman aged around 80

## How can text to image creation impact your digital marketing?



Currently when you are looking for stock images for your website, social media posts or as footage in your videos you would go to Pixabay.com or the image library in Canva

- As these tools become more common and powerful you can easily have image created that perfectly matches what you are trying to convey
- In 2024 image creation tools will be incorporated directly into Facebook and Instagram so as you are about to create a post you can customise your own images (Meta announced they are working in this

#### What we will cover

# **AI Image Generation tools**

#### Midjourney Dalle

- Within Chat GPT 4
- Within Co Pilot

#### Leonardo

**Meta AI** 

#### **AI Video Generation tools**

Canva - Text to video tool
Runway - text to video tool
Pika
Sora (coming soon)
Deep nostalgia - Turn an old photo into a video

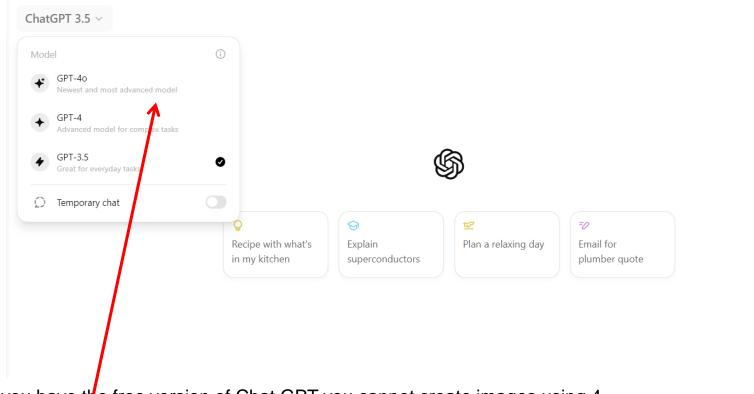


Dalle is the image generator from Open AI, the same company that created Chat GPT

Dalle 3 is the latest and best version.

There are a variety of ways you can use Dalle, some are paid and some are free

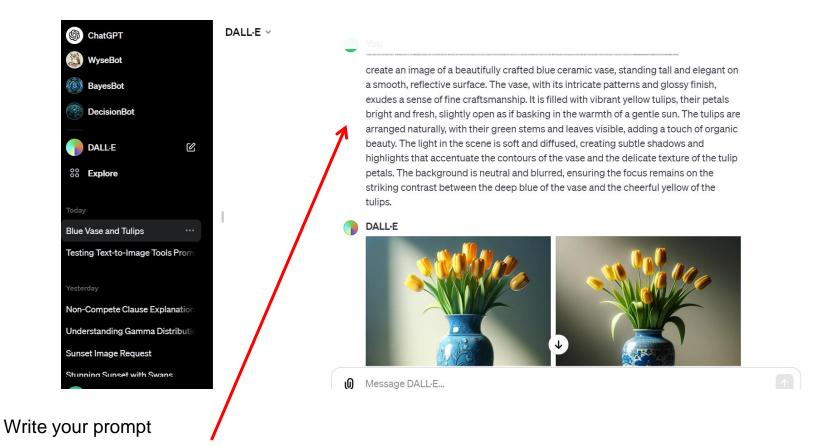
## Dalle within Chat GPT 4 and 40



If you have the free version of Chat GPT you cannot create images using 4

However, you can get a limited number of image creations / hour using chat GPT 4o

### Dalle within Chat GPT 4 and 40



It will then give you image options.

# What Dalle within Chat GPT produced for an easy request



### A Blue Ceramic Vase with Yellow Tulips

When I simply asked for an image with a blue ceramic vase with yellow tulips this is what was produced.

# What Dalle within Chat GPT produced for an easy request





A Blue Ceramic Vase with Yellow Tulips

Create a photo realistic image of a beautifully crafted blue ceramic vase, standing tall and elegant on a smooth, reflective surface.

# What Dalle within Chat GPT produced for a difficult detailed request





## A Cheetah Running Through a Savannah

Create a photo realistic image of a majestic cheetah in full sprint across the vast expanse of the African savannah. habitat

I think these more complicated images are good but not as photo realistic as Midjourney

# What Dalle within Chat GPT4 produced for a difficult detailed request



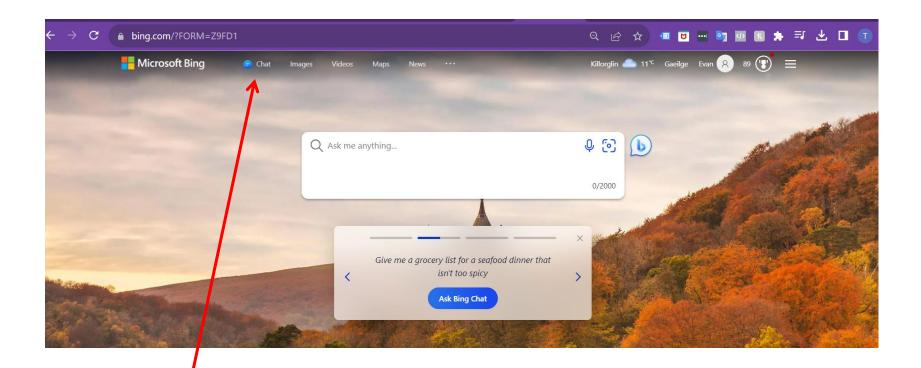


#### A sad old woman

Create a photo realistic image of an old woman aged around 80.

I think these more complicated images are good but not as photo realistic as Midjourney

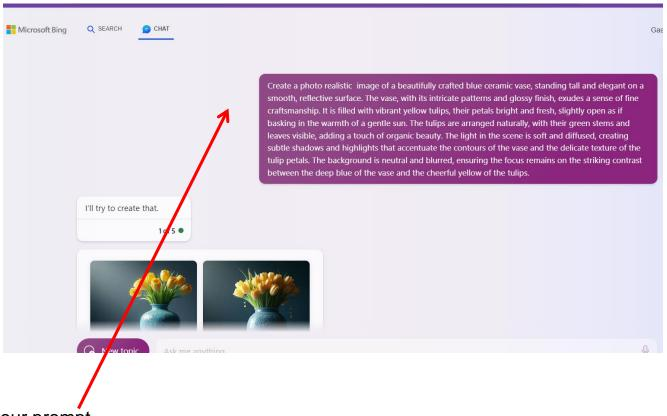
## Dalle within Co Pilot



To use Dalle with n Bing AI chat go to Bing.com Then click on CoPilot

Then type in your image prompt

## Dalle within CoPilot



Type your prompt It will generate 4 images within 60 seconds Click on one and you can then download it

# What Dalle within CoPilot produced for an easy request






### A Blue Ceramic Vase with Yellow Tulips

Create a photo realistic image of a beautifully crafted blue ceramic vase, standing tall and elegant on a smooth, reflective surface. The vase, with its intricate patterns and glossy finish, exudes a sense of fine craftsmanship. It is filled with vibrant yellow tulips, their petals bright and fresh, slightly open as if basking in the warmth of a gentle sun. The tulips are arranged naturally, with their green stems and leaves visible, adding a touch of organic beauty. The light in the scene is soft and diffused, creating subtle shadows and highlights that accentuate the contours of the vase and the delicate texture of the tulip petals. The background is neutral and blurred, ensuring the focus remains on the striking contrast between the deep blue of the vase and the cheerful yellow of the tulips.

# What Dalle within CoPilot produced for a difficult detailed request





### A Cheetah Running Through a Savannah

Create a photo realistic image of a majestic cheetah in full sprint across the vast expanse of the African savannah. The cheetah, marked by its distinctive black spots on golden fur, exhibits a powerful and graceful form as it races across the terrain. Its muscles are visibly defined, capturing the essence of speed and agility. The savannah around it is a blend of golden grasses and sparse greenery, stretching out to a horizon under a clear blue sky. The sun is high, casting dynamic shadows that accentuate the cheetah's rapid movement. Dust is kicked up under its swift paws, adding a sense of motion and intensity to the scene. This image encapsulates the raw power and elegance of one of nature's fastest animals in its natural habitat

# What Dalle within CoPilot produced for a difficult detailed request





#### A sad old woman

Create a photo realistic image of an old woman aged around 80. Her eyes, a deep shade of hazel, are filled with tears, reflecting a sense of sadness and vulnerability. Her expression is one of sorrow, with her eyebrows slightly furrowed and her small mouth downturned. She is sitting on a wooden bench in a quiet park, surrounded by greenery, adding to the sombre mood of the scene. The lighting is soft, casting a gentle illumination on her face, highlighting the tears on her cheeks and the emotional depth in her eyes

I think these images are very similar to the Dalle images within Chat GPT

#### What we will cover

## **AI Image Generation tools**

#### Midjourney Dalle

- Within Chat GPT 4
- Within Co Pilot

#### Leonardo

**Meta AI** 

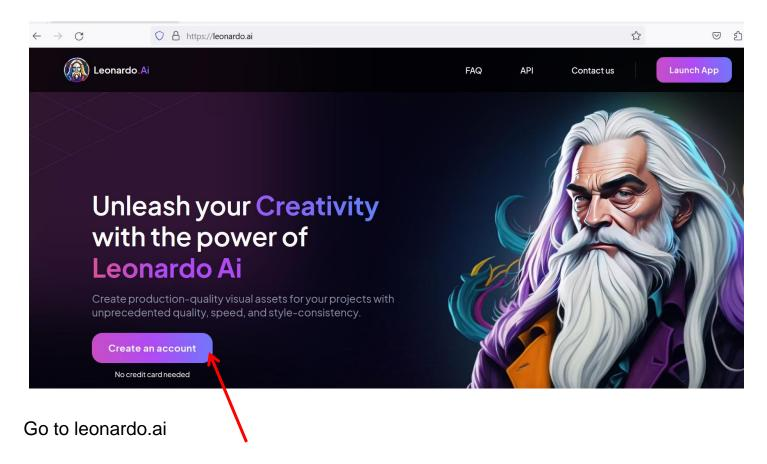
#### **AI Video Generation tools**

Canva - Text to video tool
Runway - text to video tool
Pika
Sora (coming soon)
Deep nostalgia - Turn an old photo into a video

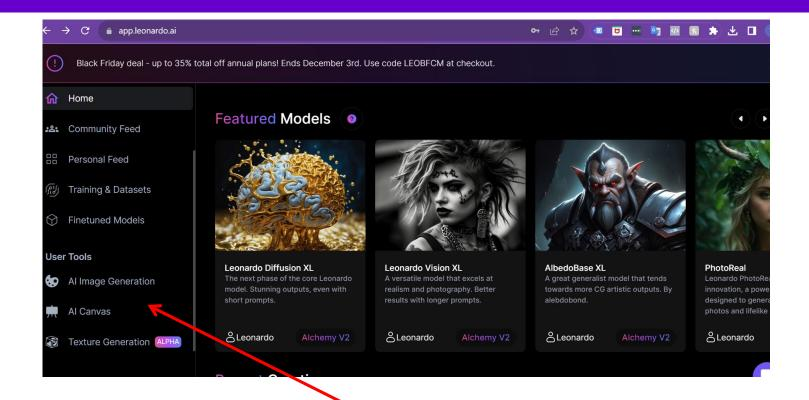


Leonardo is an Al image generation that ...

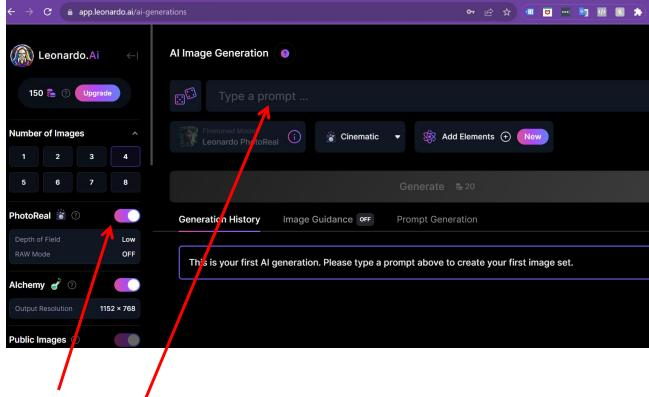
- 1. Is easier to use than Midjourney
- 2. Produces images that are excellent
- 3. You can create 6-8 free images per day using their best image creation model (alchemy) for a limited period.
- 4. They make it easy to create different styles of images because they offer different image generation models



Click create an account and register for a free account



When you login click on AI image generation on the left hand menu



Switch on the option for Photo real to get realistic images
Type you prompt into this box

Note – you get 150 credits each day. An image uses 20 credits so you can create around 7 free images a day.

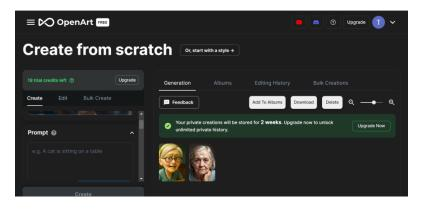
# What Leonaro.ai produced





The quality of these images is excellent and is comparable to Midjourney

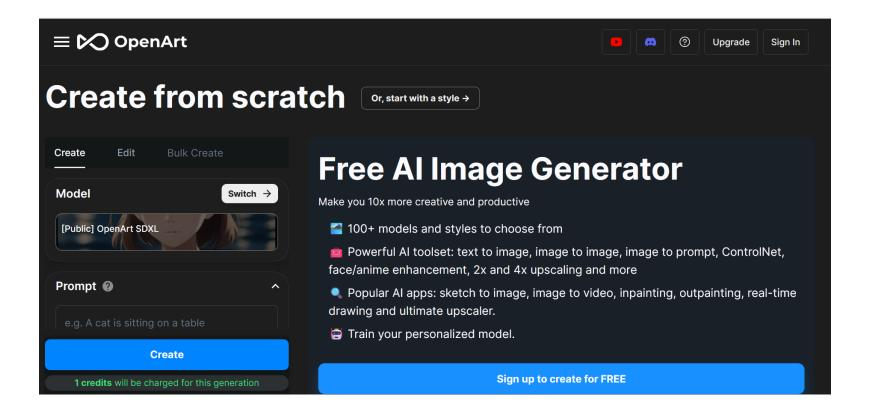
## Open Art



Open Art is an Al image generation that ...

- 1. Is easier to use than Midjourney
- 2. Produces images that are excellent
- 3. You can create 20 images for free when you setup and account
- 4. They make it easy to create different styles of images eg. Pixar style, photo realistic, comic book because they offer different image generation models

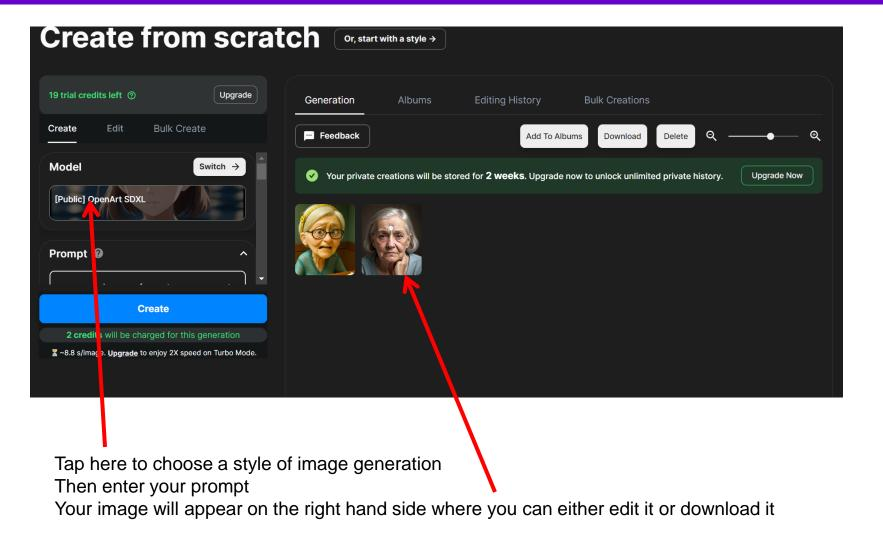
## Open Art



Go to https://openart.ai/create

Create a free account – you can create one using your Gmail

### Open Art



# My view - Which are the best image generation tools in rank order

1. MidJourney

2. Leonardo

3. Dalle in Chat GPT







Quality of image – Excellent Cost: €10 per month Able to use commercially? Yes

Really good
Limited trial 8 free images
Yes

Good Part of Chat GPT Pro (€20/ m Yes

#### What we will cover

### **AI Image Generation tools**

#### Midjourney Dalle

- Within Chat GPT 4
- Within Co Pilot

#### Leonardo

**Meta AI** 

#### **AI Video Generation tools**

Canva - Text to video tool
Runway - text to video tool
Pika
Sora (coming soon)
Deep nostalgia - Turn an old photo into a video

# Meta.ai – not yet available in Ireland



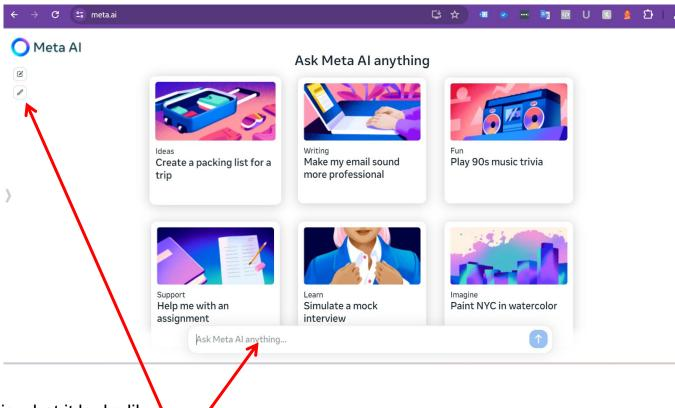
Meta has had it's own Large Learning Model equivalent of Chat GPT since last year called Llama but it was only available for developers. Last week they launched the latest version, Llama 3, in the US and 12 other countries (but not the EU) and it will establish them as one of the leading AI players, alongside Chat GPT, Gemini and Microsoft CoPilot. Here are the main points:

They have a standalone website at meta.ai (similar to Chat GPT or Google Gemini) where you can enter your prompts and revisit previous chats. When I tested it I found it to be as good and often better than Chat GPT for Digital Marketing related questions.

**©** On meta.ai they have an image generation tool that will create the image in real time as you type each word. It's pretty amazing to see.



- It has also been integrated into the search areas on Facebook, Instagram, Messenger and WhatsApp so you can ask the same type of prompts you would ask by going to Chat GPT / Gemini but now within your WhatsApp.
- of In the future it will be integrated into the box where you write your posts or Reels on Facebook and Instagram. So you will be able to use it to generate ideas for your posts and it will write a draft of the post for you and it will create the image for you just like Chat GPT would except it's right there in the post creation box.

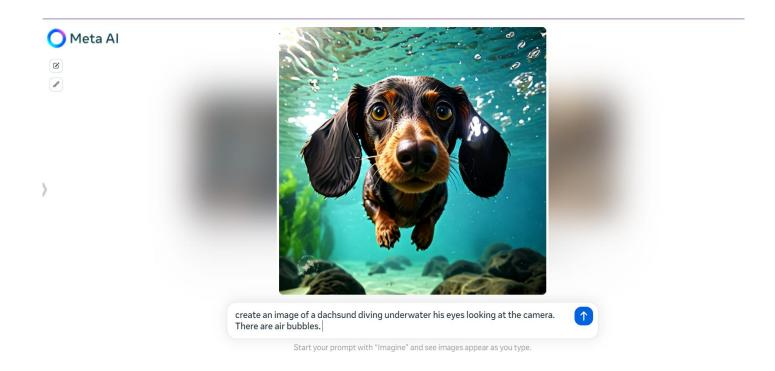


This is what it looks like

This is the box where you type your prompts

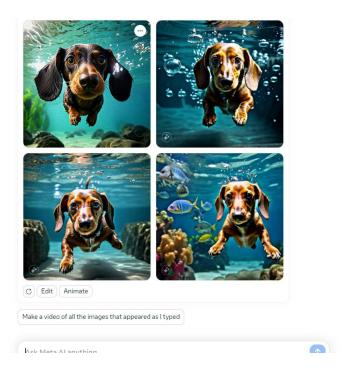
You can write prompt such as Create an image ....

Or you can click on the pencil icon to go to the image creation section called Imagine



What is brilliant about this tool is that the image appears in front of you with every word that you type

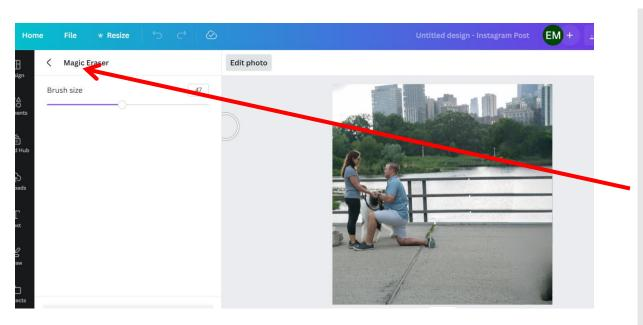
Hit enter and you will receive 4 options



You can then click edit to make changes to an image (cu currently it will just generate anew image)

You can also animate the image

# Canva Magic eraser: Highlight people or objects in an image and it will erase it



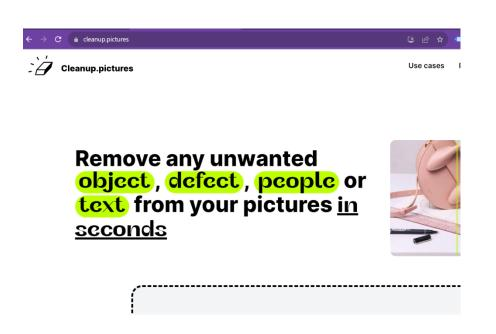
It will now be erased

If you are not happy with the results click reset erasings

Try a larger or smaller brush – depending on how big or small the object is

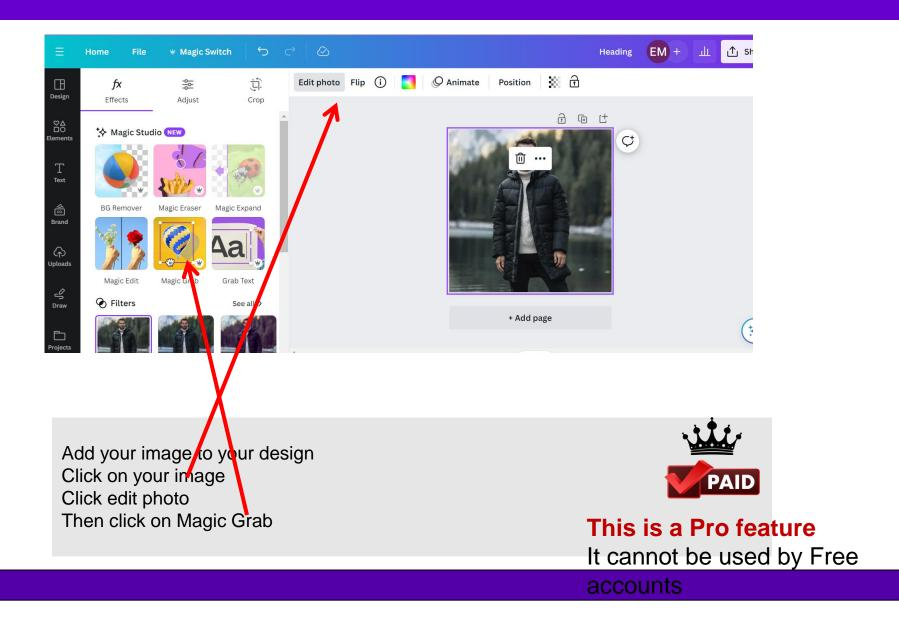
Then click on the arrow to progress

# Magic eraser: Highlight people or objects in an image and it will erase it

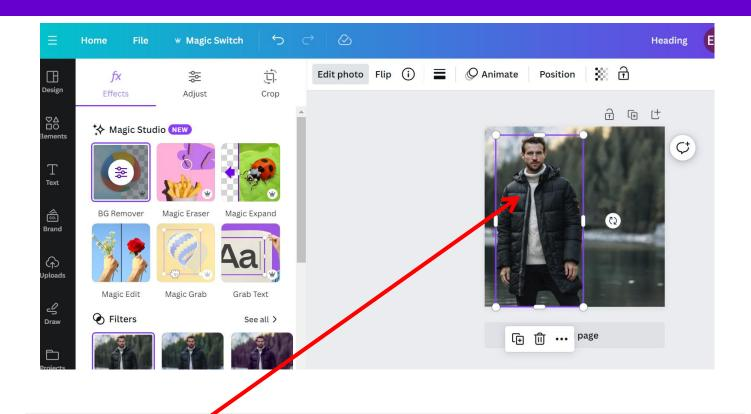




# Magic grab - isolate and move anything within an image

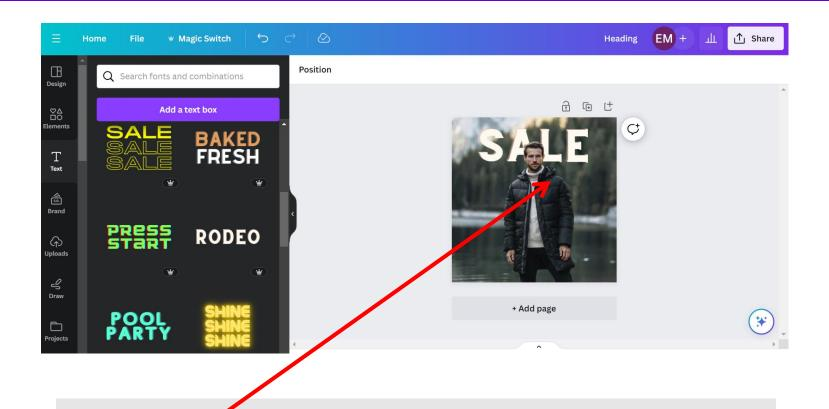


# Magic grab — isolate and move anything within an image



It then identifies the main element in the image You can then move that element left or right or make it bigger or smaller— ideal if you want to add text beside a person

## Magic grab — isolate and move anything within an image

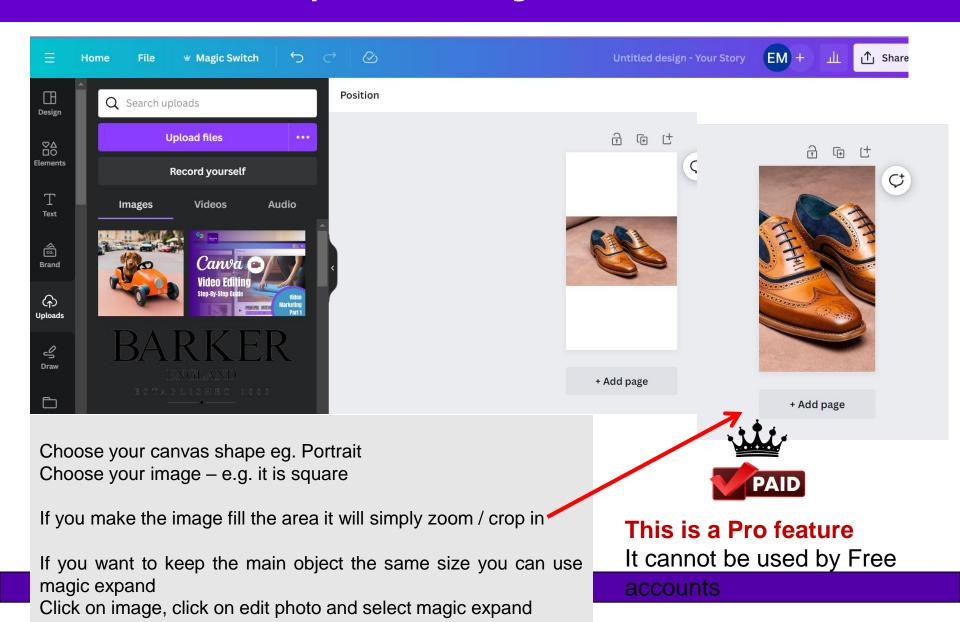


It also means that you can easily place text behind the person or object which is an eye catching effect

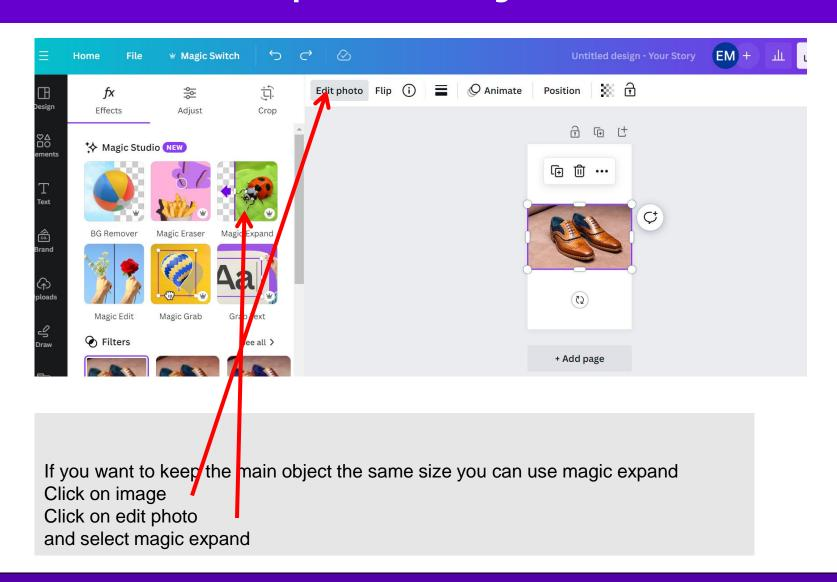
- Add text
- Right click on the text and select layer send backward

Or click on the option for "Position" above the image and then drag the text under the person or object in the list of elements

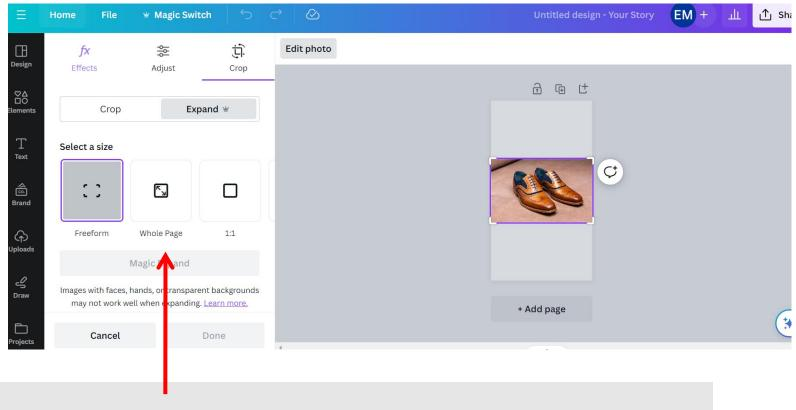
### Ask Canva to recreate parts of an image to make it wider or taller



# Ask Canva to recreate parts of an image to make it wider or taller

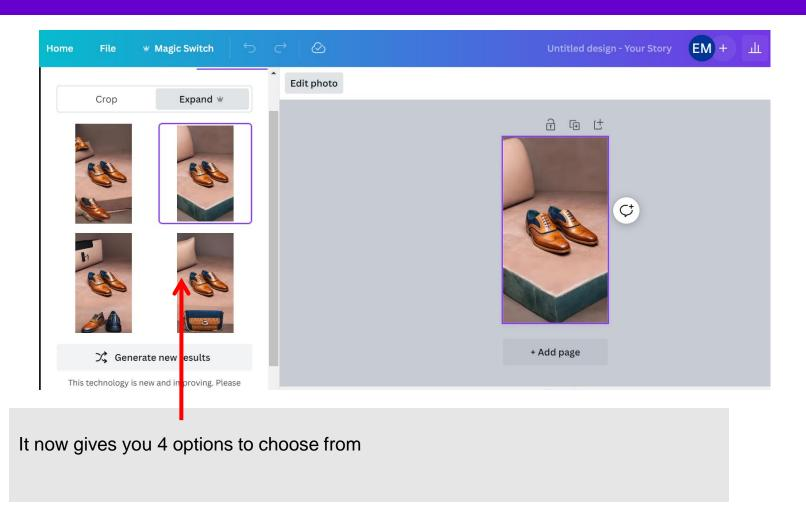


# Ask Canva to recreate parts of an image to make it wider or taller

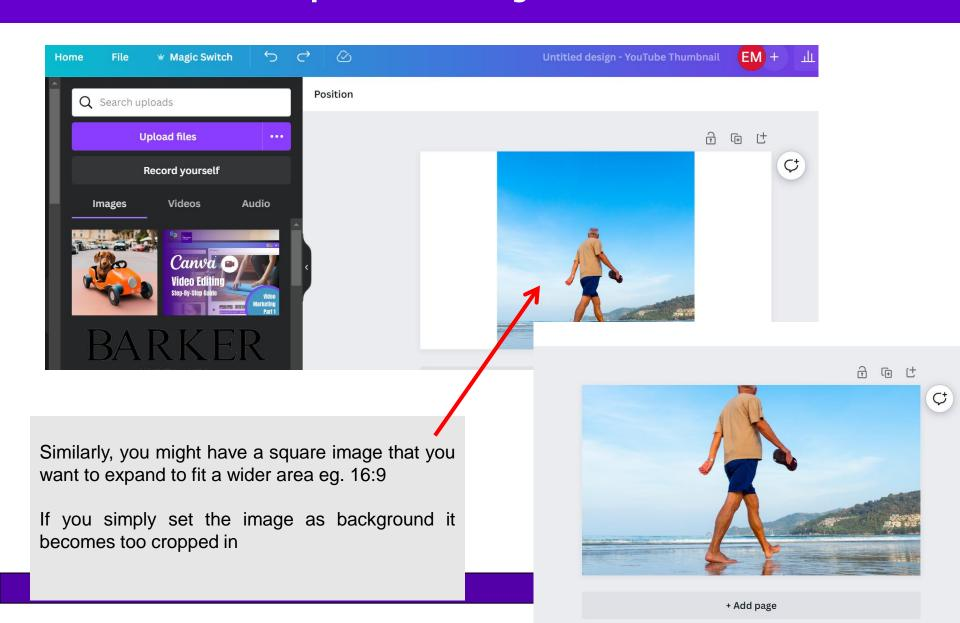


You can now choose whether you want the image to expand to fill the area in page or a different size.

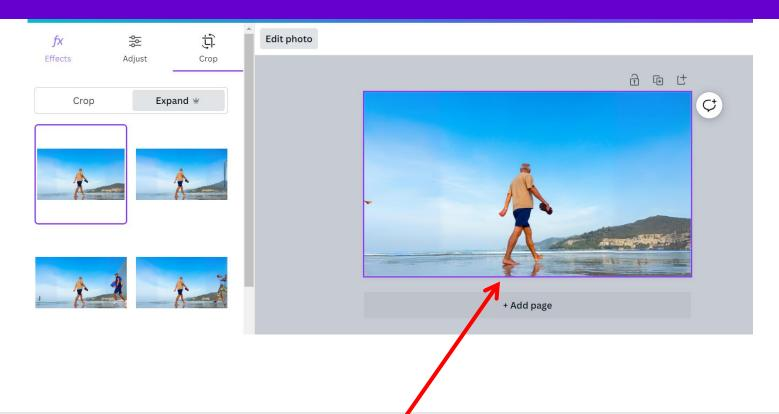
# Ask Canva to recreate parts of an image to make it wider or taller



# Ask Canva to recreate parts of an image to make it wider or taller

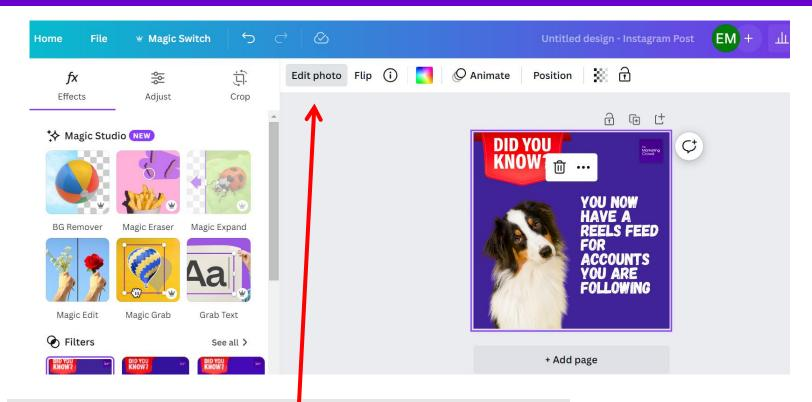


# Ask Canva to recreate parts of an image to make it wider or taller



Using magic expand it e.g. is now a landscape image with everything in proportion

# **Grab text – isolate and manipulate any text that is in an image**



Perhaps you have an image that was designed for you in the past and you now want to reuse it and change some of the text. Normally you cannot edit / change text in an image unless you have the original design file

Now with Canva Grab text you can. Click on your image, then click edit photo and then Grab text

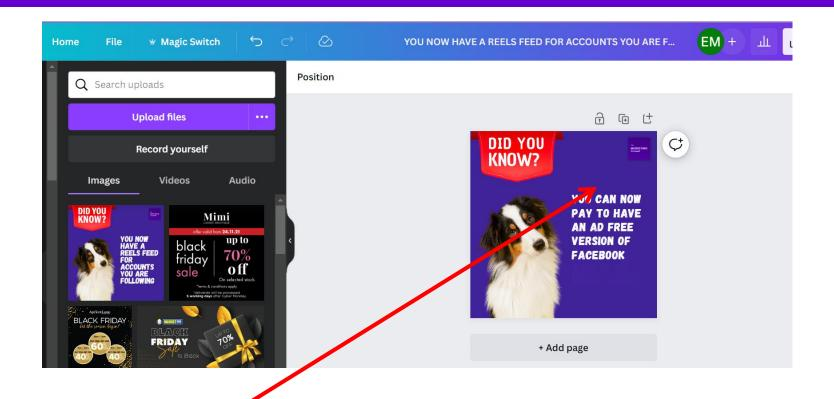


#### This is a Pro feature

It cannot be used by Free

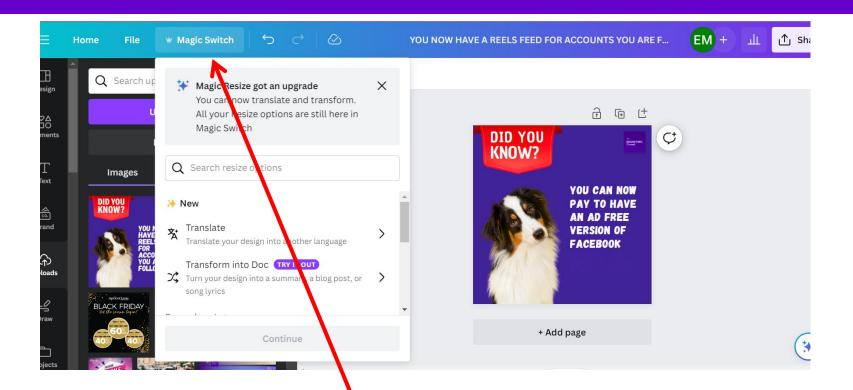
accounts

# **Grab text – isolate and manipulate any text that is in an image**



You can now edit the text boxes, change font, colour etc.

### Magic switch – an upgrade to the resize feature for Pro users



- •After you create a design you might want a version of it in a different size eg. You want a portrait version for Stories.
- •The resize tool has been rebranded as "magic switch" and it has new features such as translate.
- •To convert to a story simply choose the option for social media and then story



#### This is a Pro feature

It cannot be used by Free

accounts

#### What we will cover

### **AI Image Generation tools**

# Midjourney

- Within Chat GPT plus
- Withing Bing / Co Pilot
- Within Canva

Leonardo

#### **AI Video Generation tools**

Canva - Text to video tool
Runway - text to video tool
Pika
Sora (coming soon)
Deep nostalgia - Turn an old photo into a video

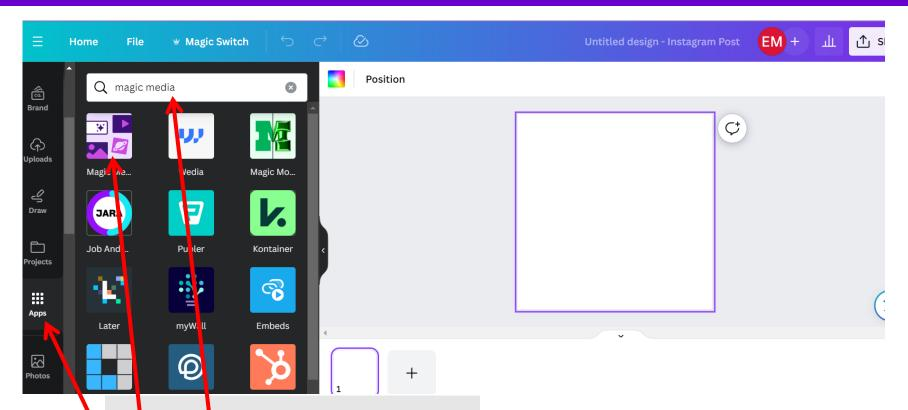
## How can text to video creation impact your digital marketing?



Currently when you are looking for stock videos you would go to Pixabay.com or the video library in Canva

- 1. As these tools become more common and powerful you can easily have short footage videos created that perfectly match what you are trying to convey. You can then overlay these footage videos onto your main video.
- In 2024 video creation tools are very likely to be incorporated directly into TikTok and Reels and so as you are about to create a video you can customise your own videos

# **Canva Magic media – Text to video generator**



#### Create a short video by describing it

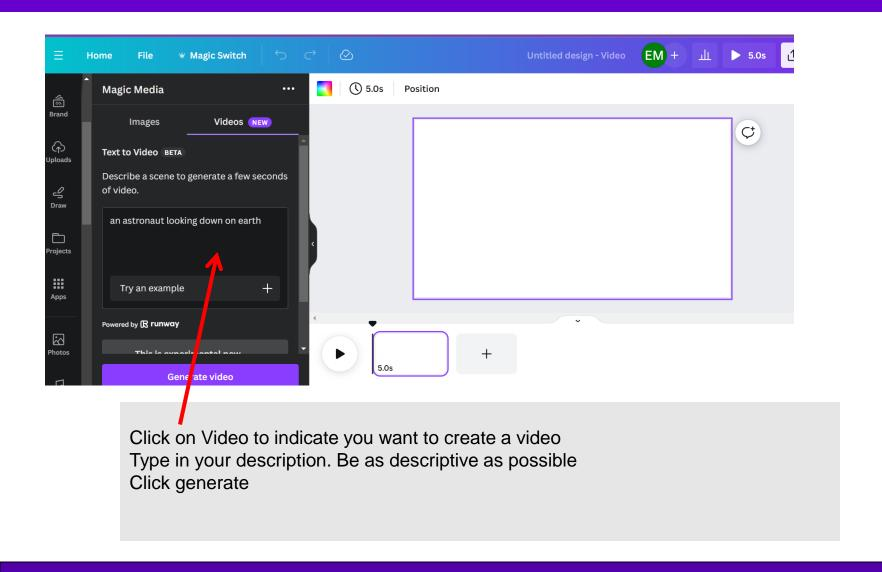
- Select your canvas shape
- On the left menu click on Apps
- Search for Magic Media
- •Click on Magic media



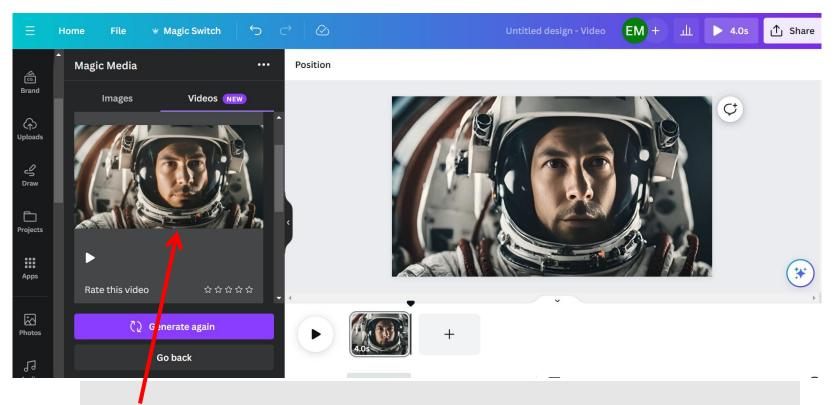
#### This is a Pro feature

However, free accounts can use it 5 times for free

# Magic media – Text to video generator



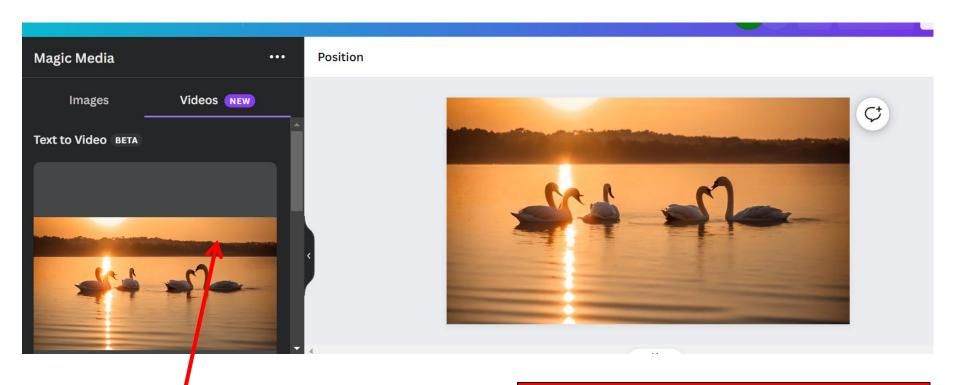
# **Magic media – Text to video generator**



When your video is generated simply drag it down onto the timeline Your video will be 5 seconds long

Click generate again if you want a different version. When you do it uses one of your credits

# Magic media - Text to video generator



Based on the prompt:

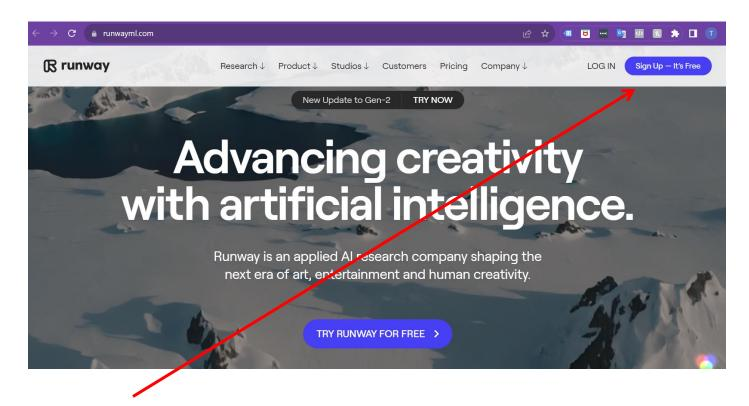
Create a video of a beautiful sunset on a lake. There are swans on the lake

I do not think the quality of the videos created on Canva is currently good enough for your marketing. However, they will be improving it so check it every now and then

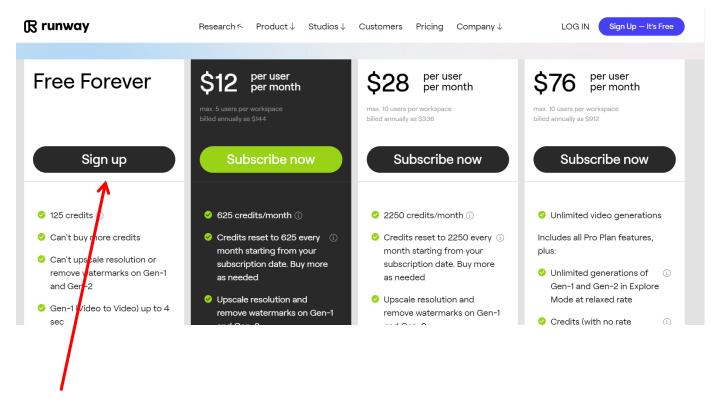


Runway is the leading AI video creation tool and I would definitely use this rather than Canva

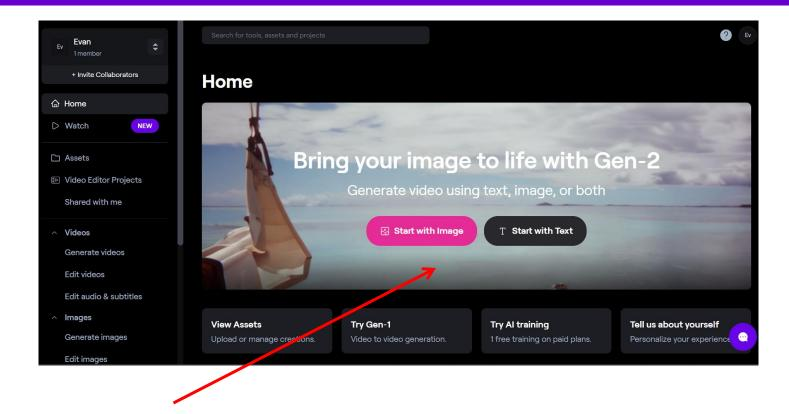
You receive free credits to try making videos using Runway



Go to runwayml.com or search for Runway ML in Google Sign up for a free account and you will be able to test their tools for free Then login

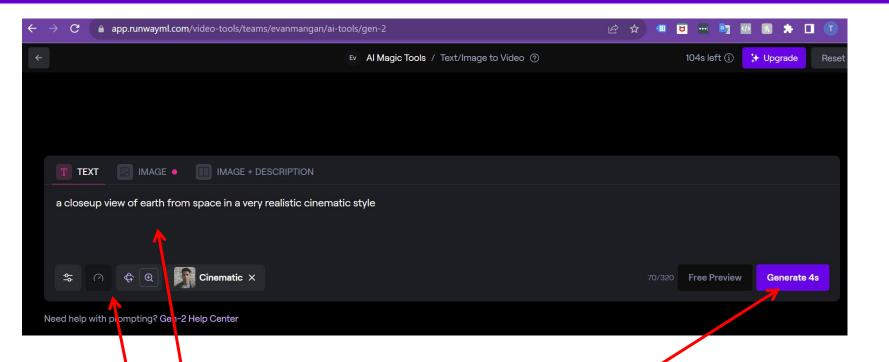


With the free account you receive 125 credits This gives you approx. 6 four second videos



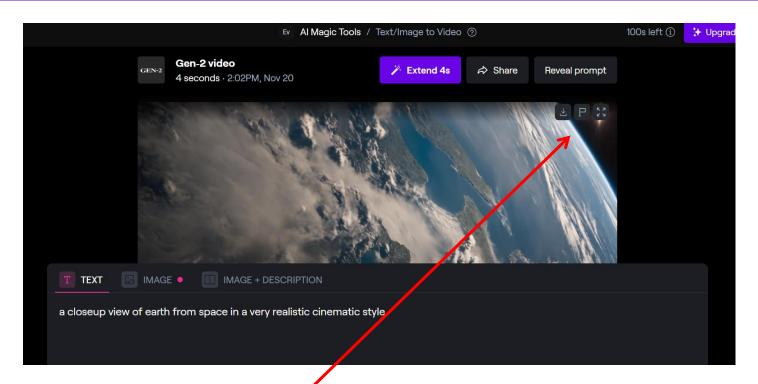
You can create a video based on an image or based on a text prompt

Note – you have 125 free credits. Each second of a video uses 5 credits



Write a detailed prompt. Start with what you want to see and then add detail about style eg. Cinematic or 3 d cartoon

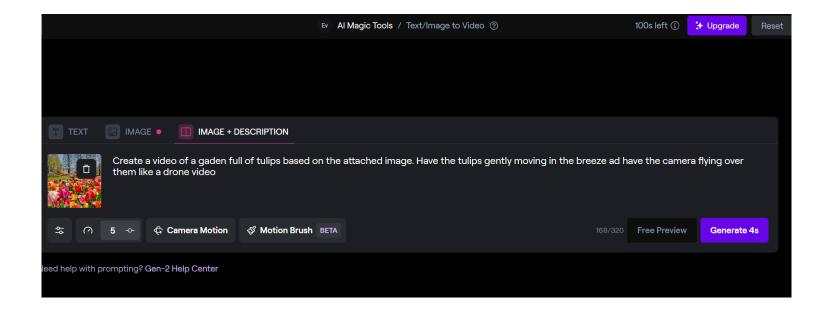
You can choose to have the camera pan or zoom in your video. You can also specify the style from a drop down. Also try free preview and it might show you a free image before generating the video (depending on how busy the servers are)



It creates a 4 second video within a minute or two

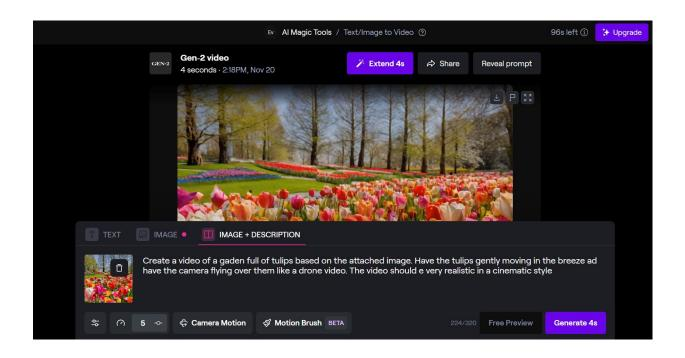
You can expand to view the video full screen

You can download your video

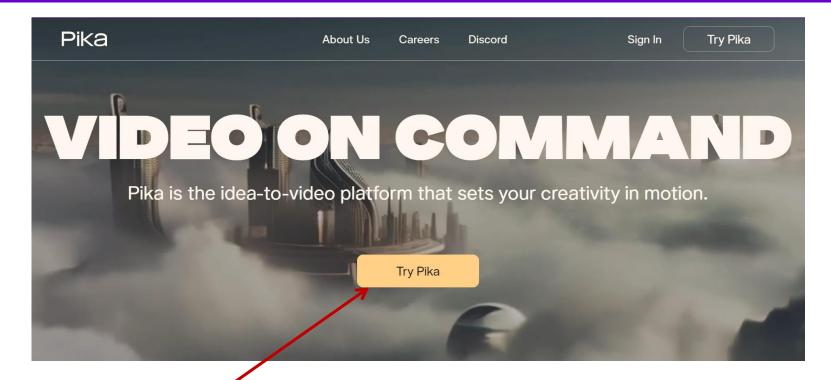


You can also create a video based on an image and text prompt Select the option for create video based on image Attach the image Add your detailed text prompt

# Runway



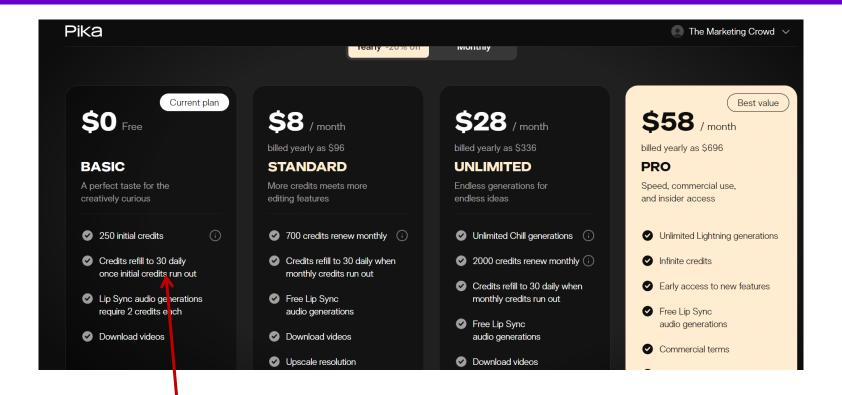
Your video will be created and you can download it.



Go to https://pika.art/hop

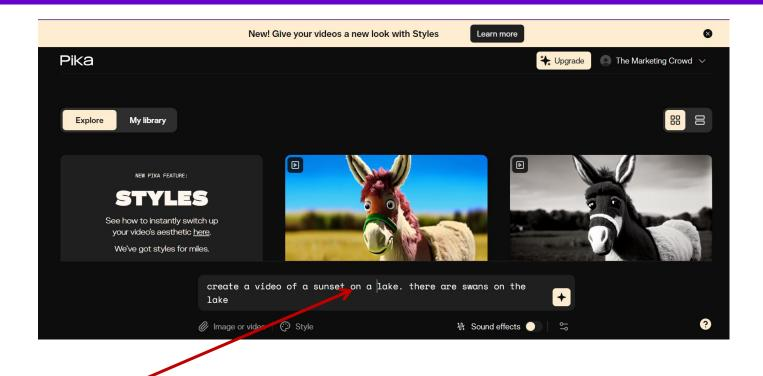
Sign up for a free account

#### Pika




You can use the free plan

# Pika



Type in your prompt and hit enter

# Sora – Will be launching soon from Open AI and looks amazing



Based on a text prompt it will generate 60 second videos Currently in beta with high profile youtubers / creators

You can see examples of what it creates here <a href="https://openai.com/sora">https://openai.com/sora</a>

# The pace at which AI tools are improving is very fast





This is the difference between an image created using Dalle 2 and Dalle 3 – the difference was just a few months

Video, Voice and Avatar creation will improve hugely over the next 12 months

# The pace at which AI tools are improving is very fast





Al videos were VERY basic 12 months ago

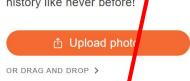
Sora videos now look very high quality


#### Deep Nostalgia - Turn an old photo into a video



# Animate your family photos

Animate the faces in your family photos with amazing technology. Experience your family history like never before!





Do a Google search for "Deep Nostalgia My Heritage" and click on the result Create a free account Upload an image of a person The Al will then bring the photo to life.

#### What we will cover

# **AI tools to generate Avatars**

Synthesia.io

# **AI Voice generation tools**

11 labs - for AI voice overs

# How can AI video avatars impact your digital marketing?



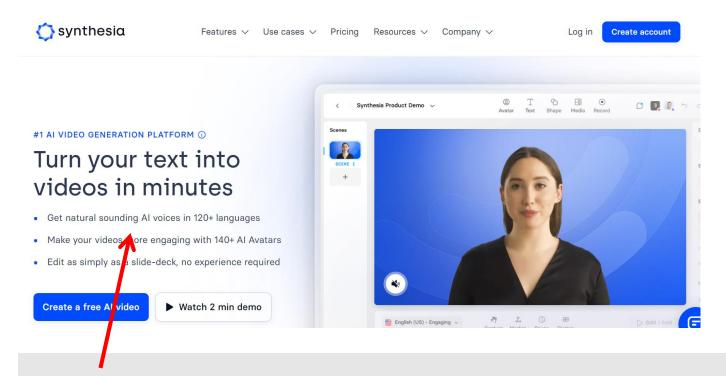
Perhaps you want to make ...

- Educational / training videos
- •Customer service videos explaining how your product works.
- Website videos that explain how your product works

Currently if you want a person speaking in your video you need have all of the equipment and then shoot the video, including lots of takes

With an AI video Avatar you can choose the person that you would like to speak in your video and provide the text. That AI person will then speak it in the video – no need for recording equipment etc.

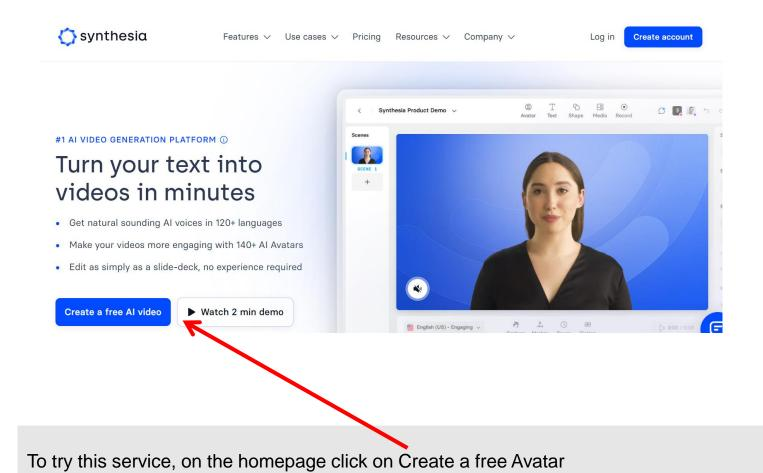
The person can also speak it in any language you want.

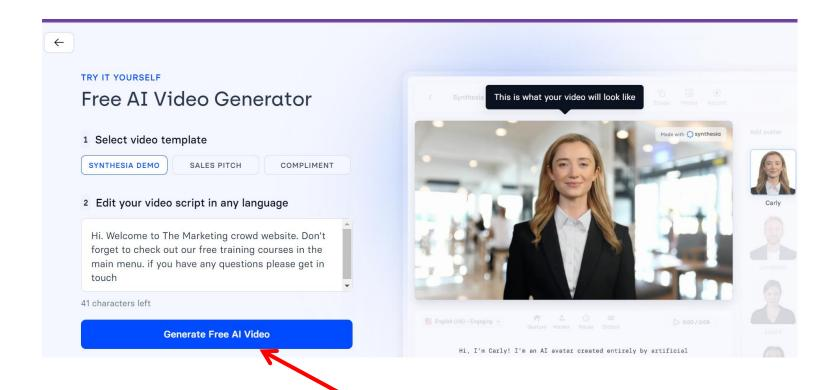


Would you like someone speaking in your video but you don't want to hire someone or even shoot the video? You can have an Al person (avatar) say what you want in a video

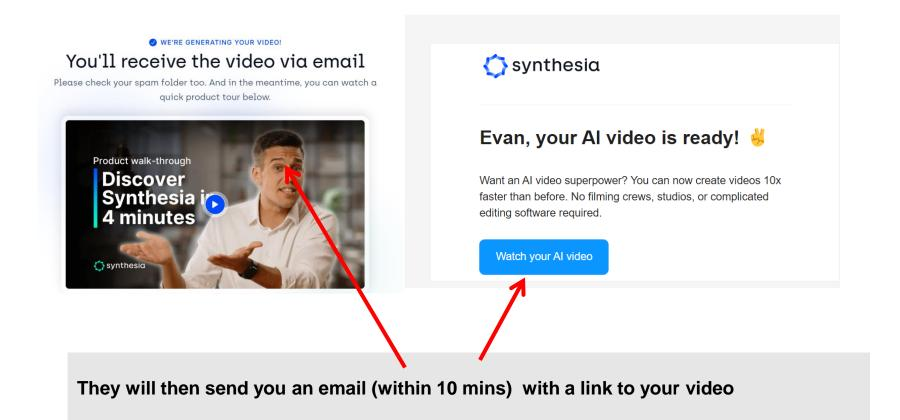
Search for Synthesia.io or click on this link https://www.synthesia.io/

Signup for a free account and then sign in





Type in the text that you would like the Avatar to speak Click generate free AI video It will then ask you to filling your name and email address

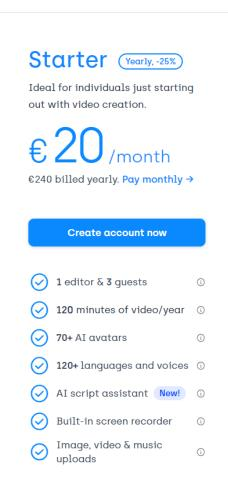






Click this link to view the sample video <a href="https://share.synthesia.io/914b6cd6-d476-4a5c-9cf1-03005f338818">https://share.synthesia.io/914b6cd6-d476-4a5c-9cf1-03005f338818</a>

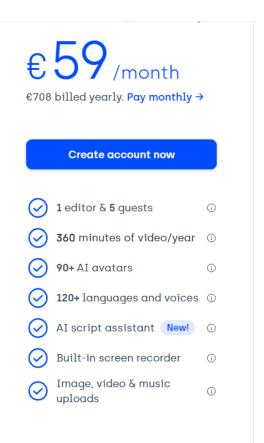
Click this link to view the sample video <a href="https://share.synthesia.io/5141d1e1-a4bc-4238-95d2-ac6acb1eb403">https://share.synthesia.io/5141d1e1-a4bc-4238-95d2-ac6acb1eb403</a>



They have 140 avatars to choose from They have over 120 voices and accents

So, if you wanted to use an Avatar in your marketing videos, for \$20 a month you can have 2 hours of video a year

For \$59 / mth you get 6 hours of video







#### What is a custom avatar?

A custom avatar is a realistic digital version of yourself. Designed in the same style as our stock avatars, they capture your unique likeness. With custom avatars, you can create personalized videos in 120+ languages.

Synthesia also provides the technology to create a Custom Avatar based on your self

https://www.synthesia.io/features/custom-avatar

See an example in this YouTube video

https://youtu.be/9YrYF0wpisg?si=zbS5MtQCL1wwW37c&t=244

**GET STARTED** 

Which custom avatar is right for you?

Webcam Al Avatar	Studio Al Avatar
A cost effective solution	Professional-quality avatar
Record from your laptop	Upload studio recordings
720p max. resolution	1080p max. resolution
Chest up framing	Choice of framing
1 free avatar in Starter plan (annual)	Paid add-on feature
Ready in 5 business days	Ready in 10 business days

- 1. You can create an Avatar of yourself by providing some footage using your web cam
- You get one Avatar of yourself with the Starter plan (\$20 a month)
- However, you cannot add your own cloned voice to this an Ai voice will be used.
- 2. You can provide a professional studio quality video (you need to provide this)
- Only available on the enterprise plan. Estimated at €1000
- You can add your cloned voice to this

#### What we will cover

**AI tools to generate Avatars** Synthesia.io

# **AI Voice generation tools**

11 labs - for AI voice overs

# How can AI voices impact your digital marketing?



I think AI Voice creation will lag behind image and video generation but you will start hearing more about it.

#### 1. If you want a professional voiceover for a video

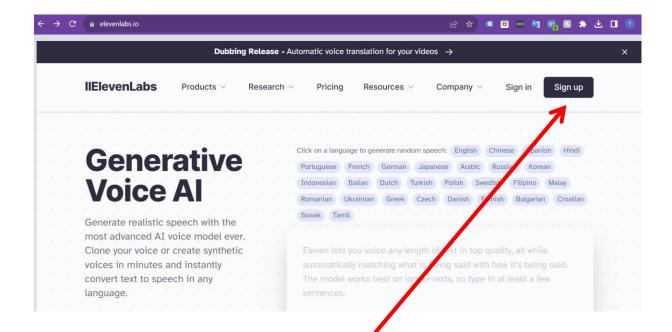
Currently you would either record your own voice and add it as a voiceover in a video or your would commission a voice over artist.

With either of these you would need to re record it in a foreign language if you wanted to

With AI voices you can simply choose a voice that you like, type what you want and it will say it. You can add it to your video

And if you want that voice saying it in a different language it will translate it and say it in any language you want. .

#### **Eleven Labs – Create AI voiceovers**



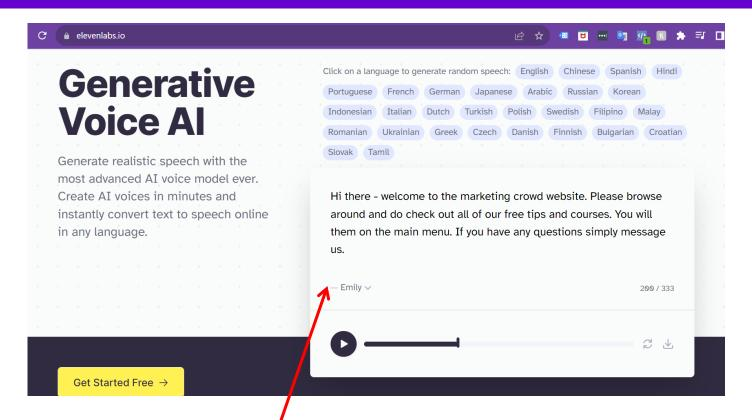
Do you want to generate a professional voiceover for a video?

Or would you like to clone your own voice?

Search for Elevenlabs.io or click on this link https://elevenlabs.io/

Signup for a free account and then sign in

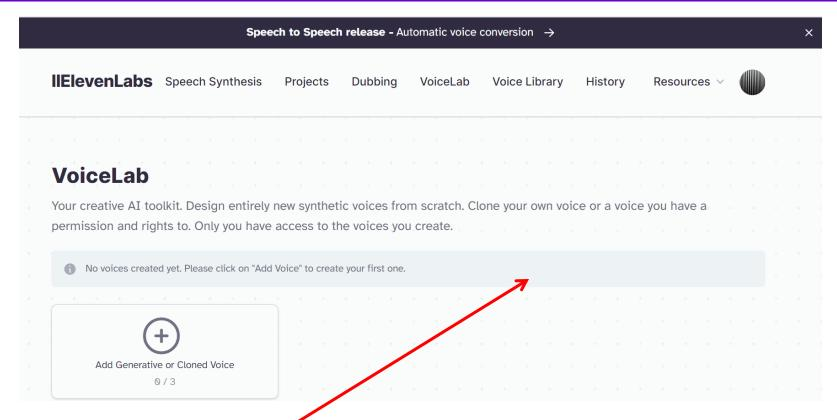
#### **Eleven Labs – Create an AI voiceover**



On the homepage you can get a feel for what their AI voices could do for you in terms of a voiceover

- Choose your language
- Type what you would like said
- 3. Then choose a voice from the dropdown and click play.

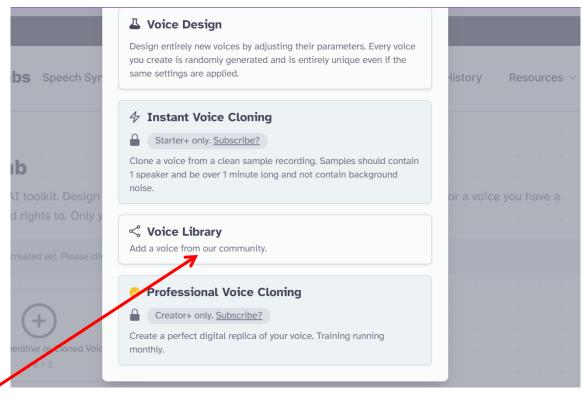
#### **Eleven Labs – Create AI voiceovers**



To create a free voiceover .... When you are logged in click on Voice Lab Click on the +

(note – your free plan allows you to create a voiceover using 10,000 characters per month)

#### **Eleven Labs – Create AI voiceovers**

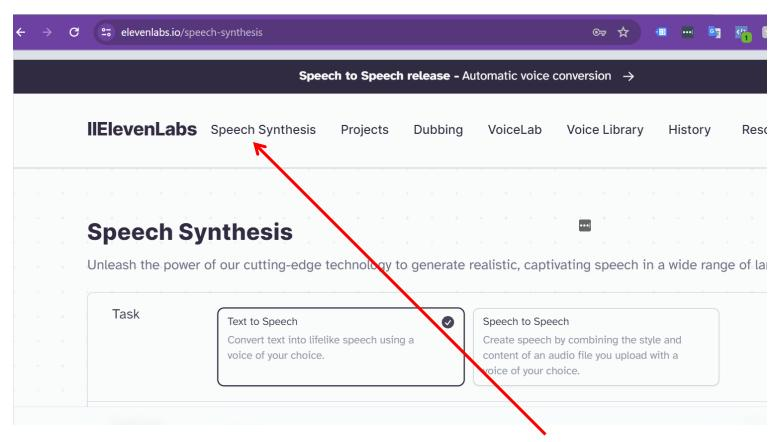


If you are on the free plan you can browse the voice library and create a voice over based on their Al voices

However, you cannot clone your voice using the free plan.

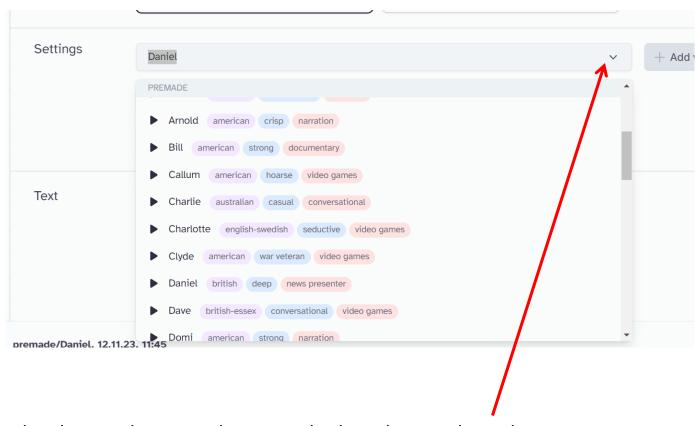
The Starter + plan is \$5 a month and you can clone your voice and use it for 40,000 character a month

#### **Eleven Labs — How to create an AI voice over**



In order to create a Voiceover, login to your account and click Speech Synthesis

#### **Eleven Labs – How to create an AI voice over**



Click the dropdown and you can choose a voice based on gender and country

#### **Eleven Labs — How to create an AI voice over**

